IOWA STATE UNIVERSITY

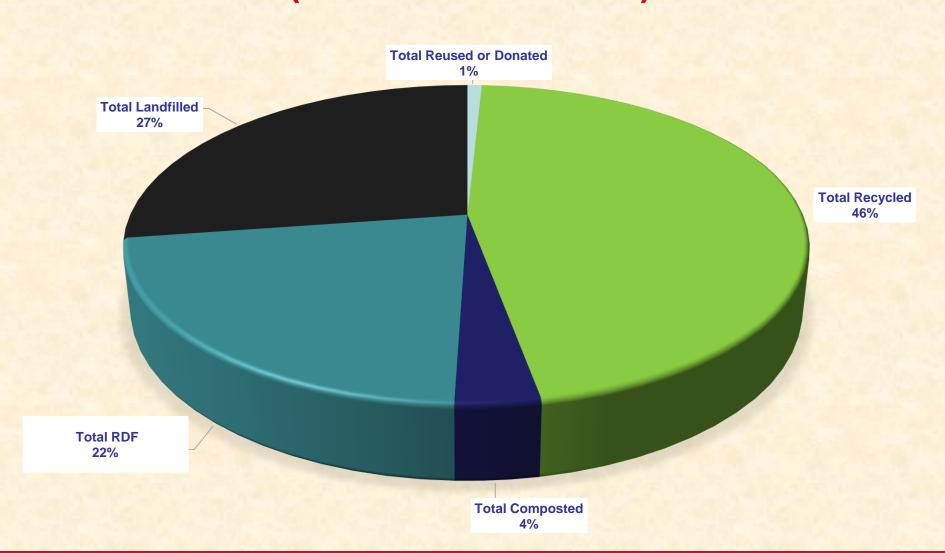
Facilities Planning and Management

FY20 Campus Waste Performance Outlook

ISU FY 20 Total Waste Performance Outlook (With RDF Numbers)

S/N	MATERIAL	WEIGHT (TONS)
1	Total Reused or Donated	91.73
2	Total Recycled	5255.35
3	Total Composted	385
4	Total RDF	2514.89
5	Total Landfilled	3102.24
OVERALL TOTAL WASTE		11349.21
	DIVERSION RATE	72.67

ISU FY 20 Total Waste Performance Outlook Chart (With RDF Numbers)

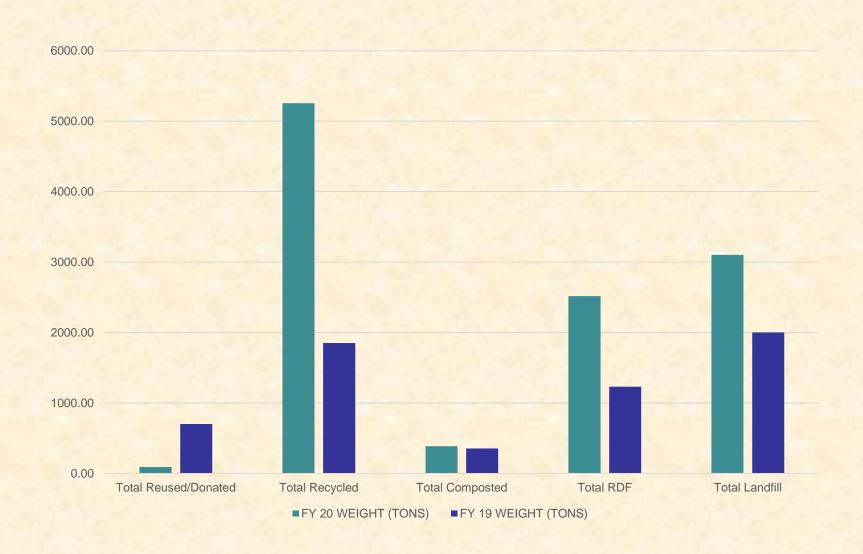


Diversion Rate Without RDF Numbers

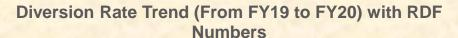
S/N	MATERIAL	WEIGHT (TONS)
1	Total Reused/Donated	91.73
2	Total Recycled	5255.35
3	Total Composted	385
4	Total RDF	2514.89
5	Total Landfill	3102.24
	OVERALL TOTAL WASTE	11349.21
DI	VERSION RATE (without RDF)	50.51

IOWA STATE UNIVERSITY

ISU Waste Trend Map (FY19 & FY20)



Diversion Rate Trend (From FY19 to FY20)

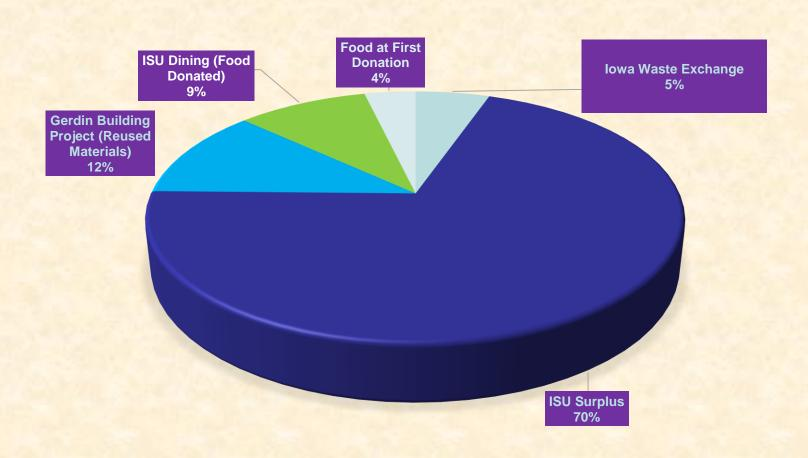




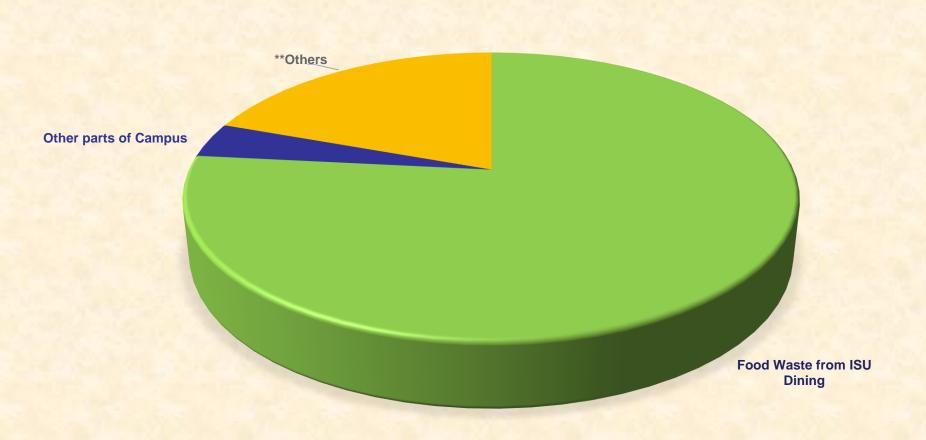
Diversion Rate Trend (From FY19 to FY20) without RDF Numbers



BREAKDOWN OF MATERIALS REUSED/DONATED



BREAKDOWN OF MATERIALS COMPOSTED

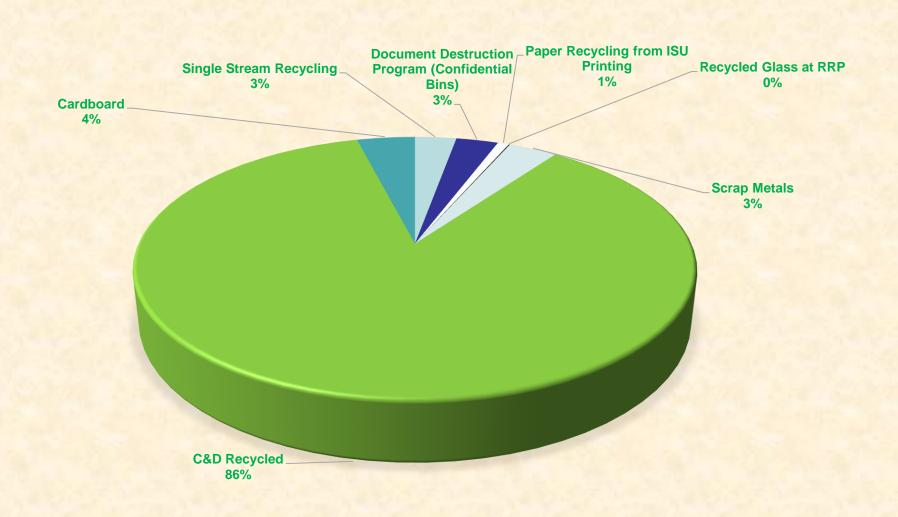


BREAKDOWN OF MATERIALS RECYCLED

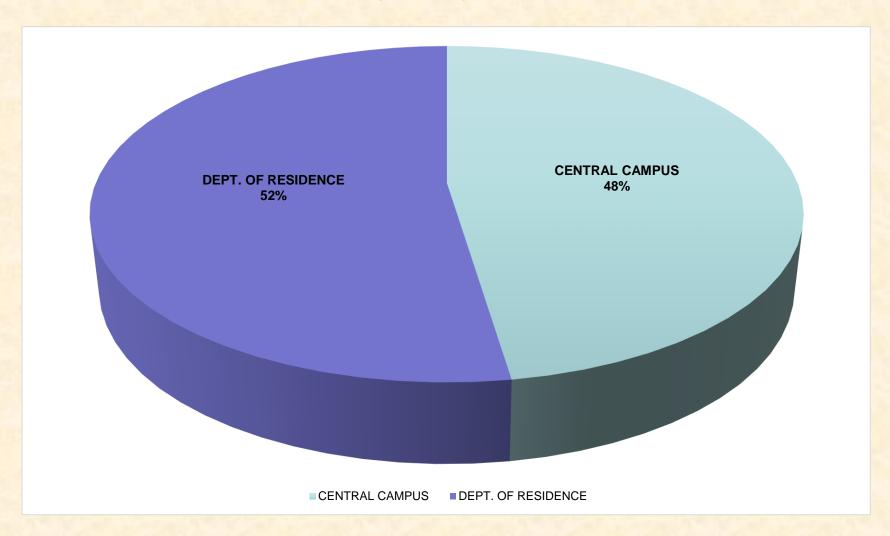
Material/Sources	Pounds (lbs.)	Tons
Single Stream Recycling	298940	149.47
Document Destruction Program		
(Confidential Bins)	304,000	152
Paper Recycling from ISU Printing	81,360	40.68
Glass Recycled at RRP (Non-food glass)	6,740	3.37
Scrap metals (ISU Surplus Metals Diverted + Metals recycled at RRP)		
	353,960	176.98
C&D Recycled	9,041,660	4520.83
Cardboard	418500	209.25
TOTAL RECYCLING WEIGHTS- FY 20	10505160	5252.58

IOWA STATE UNIVERSITY

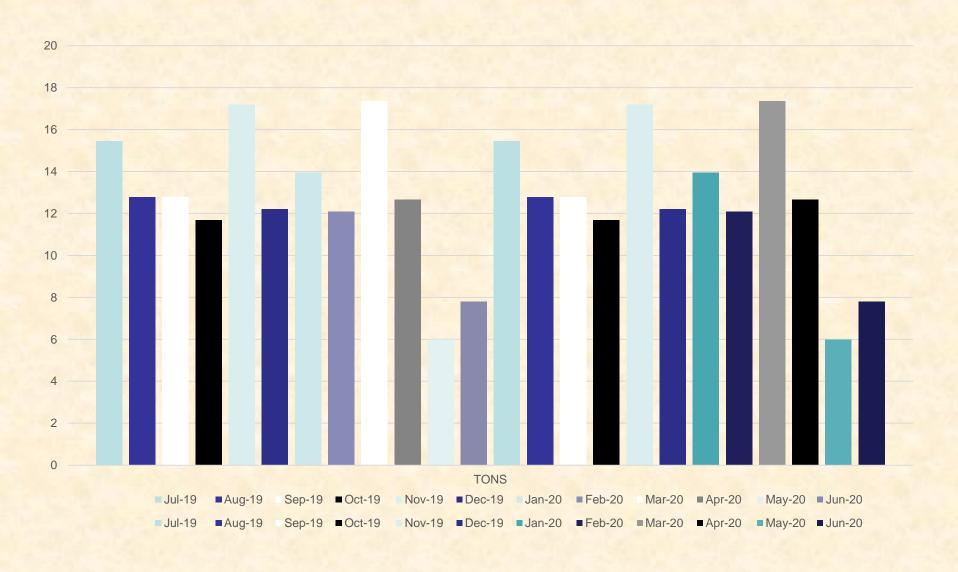
BREAKDOWN OF RECYCLED MATERIALS



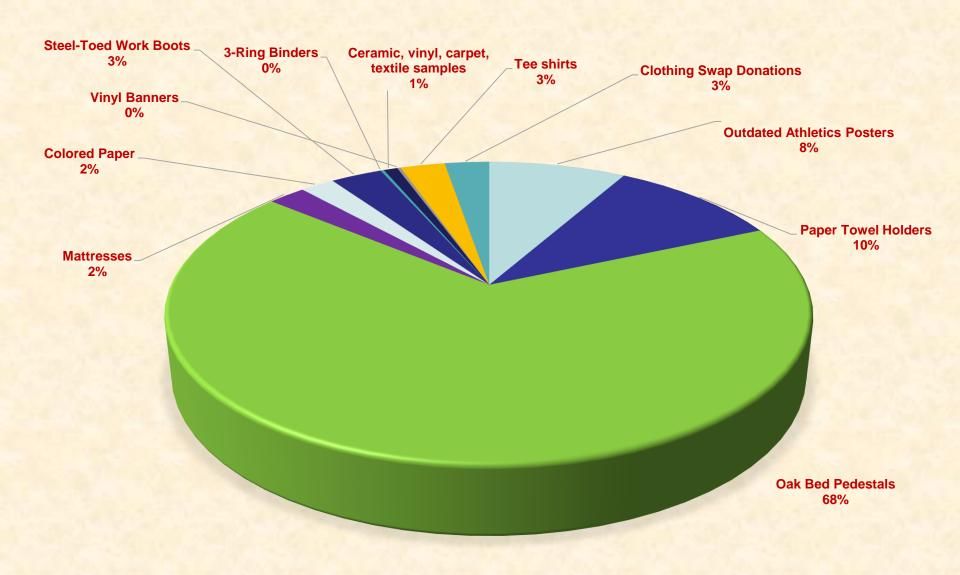
SINGLE RECYCLING- CENTRAL CAMPUS VS DEPARTMENT OF RESIDENCE



FY20 CONFIDENTIAL DOCUMENT DESTRUCTION WEIGHTS



IOWA WASTE EXCHANGE REUSE DISTRIBUTION



BREAKDOWN OF ISU SURPLUS DISTRIBUTION

